



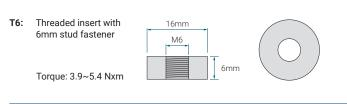




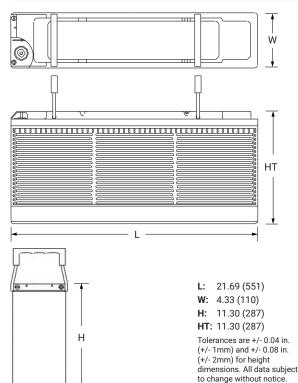
PGFT-12V160 12V 158.8 AH @ 20-hr. 12V 150.0 AH @ 10-hr.

Rechargeable Sealed Lead Acid Battery PG FT – Long Life Front Terminal Series

TERMINALS: (mm)



DIMENSIONS: inch (mm)



GLOBAL HEADQUARTERS (USA AND INTERNATIONAL EXCLUDING EMEA)

Power-Sonic Corporation 365 Cabela Dr Suite 300, Reno, Nevada 89523 USA T: +1 619 661 2020 E: customer-service@power-sonic.com POWER-SONIC EMEA

(EMEA - EUROPE, MIDDLE EAST AND AFRICA) Smitspol 4, 3861 RS Nijkerk, The Netherlands T NL: + 31 33 7410 700 T UK: + 44 1268 560 686 T FR: + 33 344 32 18 17 E: salesEMEA@power-sonic.com

To ensure safe and efficient operation always refer to the latest edition of our Technical Manual, as published on our website. © 2018. Power-Sonic Corporation. All rights reserved. All trademarks are the property of their respective owners. All data subject to change without notice. E&0.E

FEATURES

• Absorbent Glass Mat (AGM) technology for superior performance

PGFT-12V160

- Superb high-rate discharge characteristics ensures reliable performance in UPS and telecom applications
- Proven valve regulated technology that guarantees safe operation without maintenance
- Rugged impact resistant ABS case and cover (available to UL94:V-0)
- Thick plate design and efficient gas recombination yield a service life of 10 – 12 years in standby mode
- Front terminal design suited for 19" & 21" cabinets

APPROVALS

- Approved for transport by air. D.O.T., I.A.T.A., F.A.A. and C.A.B. certified
- U.L recognized
- ISO9001:2015 Quality management systems

PERFORMANCE SPECIFICATIONS

| Nominal Voltage | 12 volts (6 cells) |
|---|---|
| Nominal Capacity 20-hr. (7.94A to 10.80 volts) 10-hr. (15.0A to 10.80 volts) 5-hr. (26.1A to 10.50 volts) 3-hr. (40.5A to 9.60 volts) 1-hr. (95.9A to 9.60 volts) | 158.8 AH 150.0 AH 130.5 AH 121.5 AH 95.9 AH |
| Approximate Weight | 102.3 lbs. (46.4 kg) |
| Internal Resistance (approx.) | 3.0 milliohms |
| Max Short-Duration Discharge Current (10 Sec.) | 1500 amperes |
| Shelf Life (% of nominal capacity at 68°F (20°C) 1 Month 3 Month 6 Month | 97% 91% 83% |
| Operating Temperature Range Charge | 5°F (-15°C) to 122°F (50°C) |

Discharge

Case

ABS Plastic

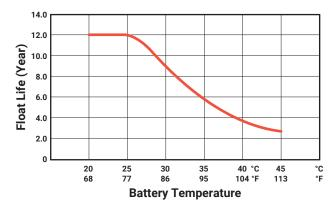
-4°F (-20°C) to 140°F (60°C)

power-sonic.com



PGFT-12V160 12V 158.8 AH @ 20-hr. 12V 150.0 AH @ 10-hr.

FLOAT LIFE IN YEARS VS. TEMPERATURE



CHARGING

Cycle Applications: Apply constant voltage charge at 2.35v/c - 2.45v/c (14.1 - 14.7v for 12v Monobloc) at 20°C. Initial charging current should be set at less than 0.25C Amps. Switch to float charge to avoid overcharging.

"Float" or "Stand-By" Service: Apply constant voltage charge of 2.25v/c - 2.30v/c (13.5 to 13.8 volts for 12v Monobloc at 20°C. When held at this voltage, the battery will seek its own current level and maintain itself in a fully charged condition.

Temperature Compensation: Charging Voltage for both Cyclic and Standby applications should be regulated in relation to ambient temperature. As temperature rises charging voltage should be reduced to prevent overcharge and increased as temperature falls to avoid undercharge.

For further charging information including temperature compensation factors, see Power Sonic Technical Manual/ Power Sonic Charger specifications.

APPLICATIONS

A whole range of CYCLIC applications including but not limited to:

- UPS •
- Telecommunications
- Data Center
- Emergency Lighting

GLOBAL HEADOUARTERS (USA AND INTERNATIONAL EXCLUDING EMEA)

Power-Sonic Corporation 365 Cabela Dr Suite 300. Reno, Nevada 89523 USA T: +1 619 661 2020 E: customer-service@power-sonic.com

POWER-SONIC EMEA (EMEA – EUROPE, MIDDLE EAST AND AFRICA) Smitspol 4, 3861 RS Nijkerk, The Netherlands T NL: + 31 33 7410 700 TUK: +44 1268 560 686 T FR: + 33 344 32 18 17

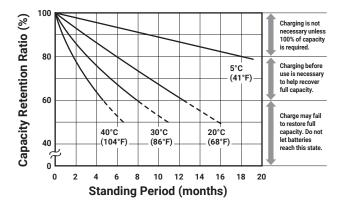
Utility

E: salesEMEA@power-sonic.com

To ensure safe and efficient operation always refer to the latest edition of our Technical Manual, as published on our website. © 2018. Power-Sonic Corporation. All rights reserved. All trademarks are the property of their respective owners. All data subject to change without notice. E&0.E

Rechargeable Sealed Lead Acid Battery PG FT – Long Life Front Terminal Series

GENERAL RELATION OF CAPACITY VS. STORAGE TIME



CHARGERS

Power Sonic offers a wide range of chargers suitable for batteries with a variety of capacities.

Please refer to our website for more information on our switch mode and transformer type chargers.

Please contact our technical department for advice if you have difficulty in locating a suitable charger.

FURTHER INFORMATION

Please refer to our website www.power-sonic.com for a complete range of useful downloads, such as product catalogs, material safety data sheets (MSDS), ISO certification, etc.



power-sonic.com